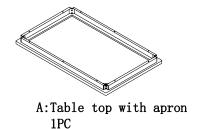
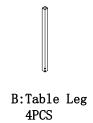
ASSEMBLY INSTRUCTION

SH1159-36 COUNTER HEIGHT TABLE

PART LIST:





HARDWARE LIST:



1: Bolt 5/16-20*41mm X 8pcs



2: Washer 5/16 X 8pcs



3: Spring Washer 5/16 X 8pcs

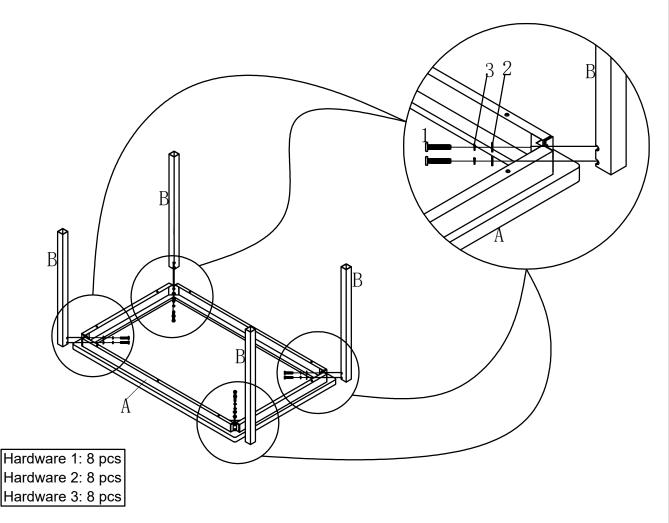


4: Allen Key
4mm
X 1pc

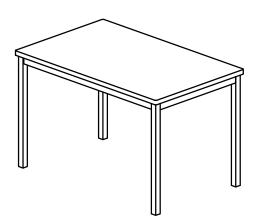
Page:1/2

Note: Please do not tighten all bolts until the bed is assembled completely.

STEP 1



COMPLETED



For items use on wooden floor, hard surfaces or carpets, it is recommended to Install protective pads under all legs and supports to avoid/prevent from damages/scratches and discoloration.

Page: 2/2